1000V Digital/Analog Megohmmeter Models 1050 & 1060



The AEMC Megohmmeter Models 1050 and 1060 are an innovative family of professional 1000V Digital/Analog insulation testers. They are designed to facilitate testing quickly and accurately by incorporating automatic measurement features and user friendly functions.

Measurements are displayed on a large dual-display LCD with bargraph for quick viewing of changes or trends. Resistance readings are displayed on the larger display, and a smaller display is used for test voltage at the sample, test run times (mm:ss), or alarm set points – all accessible at the press of a button. A family of visual indicators for safety and information also compliments the displays. A bright blue electroluminescent backlight makes for clear readings in dark areas.

Both models automatically provide the DAR and PI ratios directly on the display. User defined PI time intervals may also be programmed. The user may even select DAR or PI functions before the test, and the megohmmeter will stop at the appropriate time and display the results. Test run times from 1 second to 59 minutes are also directly programmable. The tested sample Capacitance is available at the end of each insulation resistance test.

For specific applications and operator or equipment safety, test voltages may be disabled to avoid any errors. An automatic test inhibitor prevents testing on live circuits above 25V. Discharge test voltage may be displayed at the completion of each test.

A memory feature in both models permits storing, recalling and displaying of resistance values taken at user specified intervals during a test.

The Model 1060 has an RS-232 interface and a more extensive memory function, which permits the storage of results in files specific to the device under test. Additionally. it also has a built-in document function, which prints out a preformatted report on a serial or parallel printer. A standard software package (DataView®Lite) enables the user to display graphs and results for complete documentation and reporting. The Model 1060 can also be programmed and run by a PC with this software. This enables tailored test programs, remote operation and storing of information directly into a PC.

Both models are built into a double insulated field case with a detachable accessory pouch.



CE

Features

- True Megohmmeter®
- Test voltage combinations of 50V, 100V, 250V, 500V and 1000V
- Insulation measurements to $4000G\Omega$ ($4T\Omega$)
- · Direct measurement of DAR and PI values
- · Direct measurement of sample Capacitance
- · Display of test voltage and run time
- · Programmable test run times and PI times
- · Smooth and Alarm functions
- Automatic test inhibition (if live sample >25V)
- · Automatic discharge after use with voltage display
- · Large dual display with time, voltage and measurement
- · Bright blue electroluminescent backlight
- · Battery powered
- · Auto power-down when not in use
- Remote operation with optional test probe
- Rugged dual wall field case with detachable lead/accessory pouch
- EN 61010-1, 600V, Cat. III, EN 61557
- CE Mark

Model 1060 includes these additional features:

- AC rechargeable NiMH batteries run while recharging
- RS-232 interface for direct printing of results (serial output)
- 128kB memory to store measurements in specific files
- · Remote operation of megohmmeter through PC
- · Includes software to configure instrument and generate reports

Applications

- Test insulation on cables, transformers, motors, insulators and wiring installations
- · High resistance or absorption tests
- · Spot reading tests
- · Timed resistance measurements
- Dielectric Absorption Ratio (DAR) and Polarization Index (PI) tests
- Low insulation test range for testing old or flooded installations
- · Motor insulation resistance measurements
- · Continuity checks and low resistance measurements
- · Computer controlled production line testing
- Predictive maintenance by storing results in PC for trend analysis

FUNCTION	MODEL 1050	MODEL 1060
50V (0.002M Ω to 200G Ω)	✓	✓
100V (0.004M Ω to 400G Ω)	✓	✓
250V (0.01M Ω to 1T Ω)	✓	✓
500V (0.02M Ω to 2T Ω)	✓	✓
1000V (40k Ω to 4T Ω)	✓	✓
Voltage Test/Safety Check (600Vac/dc)	✓	✓
Guard Terminal	✓	✓
Continuity (40 Ω) @200mA	✓	✓
Resistance (400k Ω)	✓	✓
Lead Compensation	✓	✓
Backlight	✓	✓
Timer (1–59 minutes)	✓	✓
Digital Dual Display	✓	✓
Analog Bargraph	✓	✓
Auto-Off	✓	✓
Continuity Buzzer	✓	✓
Continuity Buzzer Disable	✓	✓
Voltage Detection (>25V)	✓	✓
Safety Test Inhibitor	✓	✓
Automatic Discharge	✓	✓
Rechargable NiMH Battery	-	✓
AC Supply 85-256V/50/60Hz	-	✓
Battery Powered	-	✓
Battery Capacity (%) Indication	✓	✓
Auto-Off Disable	✓	✓
Automatic DAR/PI	✓	✓
Smooth Function	✓	✓
Memory Storage (128kB)	_	✓
Report Printout on Serial Printer	_	✓
RS-232 Communication	-	1



Model 1060 checking insulation resistance between windings on a three-phase motor.



Construction



Function buttons (6 on Model 1050) or (8 on Model 1060) Model 1050 is not equipped with MEM or PRINT buttons



The Models 1050 and 1060 are built into a double insulated field case. This extra rugged construction provides double insulation, maximum field durability and ease of serviceability



Large display and buttons make the Model 1060 ideal for shop use even with gloves.



Specifications

MODELS	1050	1060	
INSULATION TESTS			
Test Voltage 50V	$0.002 \mathrm{M}\Omega$ to $200 \mathrm{G}\Omega$	0.002MΩ to 200GΩ	
100V	$0.004 \mathrm{M}\Omega$ to $400 \mathrm{G}\Omega$	0.004MΩ to 400GΩ	
250V	$0.01 M\Omega$ to $1000 G\Omega$ ($1 T\Omega$)	$0.01 \mathrm{M}\Omega$ to $1000 \mathrm{G}\Omega$ ($1 \mathrm{T}\Omega$)	
500V	$0.02 M\Omega$ to $2000 G\Omega$ ($2T\Omega$)	$0.02 \mathrm{M}\Omega$ to $2000 \mathrm{G}\Omega$ ($2 \mathrm{T}\Omega$)	
1000V	$0.04 \text{M}\Omega$ to $4000 \text{G}\Omega$ (4T Ω)	0.04MΩ to 4000GΩ (4TΩ)	
Short Circuit Current	<6mAdc	<6mAdc	
Accuracy $2k\Omega$ to $400G\Omega$	±5% of Reading ± 3cts	±5% of Reading ± 3cts	
400GΩ to 4TΩ	±5% of Reading ± 10cts	±5% of Reading ± 10cts	
DAR (1 min/30 sec)	0.000 to 9.999	0.000 to 9.999	
PI (10 min/1 min &			
user programmable)	0.000 to 9.999	0.000 to 9.999	
Capacitance Check	0.005 to 4.999μF	0.005 to 4.999μF	
Programmable Run Time R(t)	1 to 59 minutes	1 to 59 minutes	
Smooth Function	Yes	Yes	
Discharge After Test	Yes	Yes	
Discharge Voltage Display	Yes	Yes	
Voltage Tester/Safety Check	0 to 1000Vac/dc	0 to 1000Vac/dc	
Voltage Warning Indicator	>25V	>25V	
Test Inhibition	Yes >25V	>25V Yes >25V	
Guard Terminal	Yes		
	TES	Yes	
RESISTANCE TESTS	0.04 = 14001 =	0.04 = 1.4001 =	
Range	0.01Ω to 400kΩ	0.01Ω to 400kΩ	
Test Voltage	12.4Vpc max	12.4Vpc max	
Short Circuit Current	<6mApc	<6mAdc	
Accuracy	±3% of Reading ± 3cts	±3% of Reading ± 3cts	
CONTINUITY TESTS			
Range	0.01Ω to 39.99Ω	0.01Ω to 39.99Ω	
Test Current	≥200mA from 0.01 to 20.00Ω	≥200mA from 0.01 to 20.00Ω	
Accuracy	±3% of Reading ± 4cts	±3% of Reading ± 4cts	
Buzzer	Yes	Yes	
DISPLAY			
Backlight	Blue, Electroluminescent	Blue, Electroluminescent	
Display Size	4 x 2.25" (102 x 57mm)	4 x 2.25" (102 x 57mm)	
Digital Display	Two 4000-count	,	
		Two 4000-count	
Analog Bargraph	31-segments	31-segments	
GENERAL			
Power Source	8 x 1.5V C Cells	Rechargeable NiMH batteries	
		AC Supply: 85 to 256Vac (50/60Hz)	
Dimensions	9.45 x 7.28 x 4.33" (240 x 185 x 110mm)	9.45 x 7.28 x 4.33" (240 x 185 x 110mm)	
Weight	7.5 lb (3.4kg)	7.5 lb (3.4kg)	
Protection Index	IP53	IP53	
OTHER SPECIFICATIONS			
Remote Test Probe Operation	Yes (optional)	Yes (optional)	
Report Print Out on Printer	No	Preset format	
Storage of Readings over Time R(t)	20 Readings	128kB memory	
Programmable Reading Intervals	5 sec to 10 min	5 sec to 10 min	
Test Voltage Display	Yes	Yes	
Elapsed Test Time Display	Yes	Yes	
Test Voltage Lock-out	User programmed	User programmed	
Storage of Test Results	20 Readings	128kB memory with RS-232	
Bi-directional Software	No	Yes , DataView®Lite (included)	
PC Operation of Megohmmeter	No	Yes	
SAFETY			
O-fals Dallas	EN C1010 1 C00V C-+ III EN C1EE7	EN 64040 4 600V Cot III EN 64557	
Safety Rating	EN 61010-1, 600V, Cat. III, EN 61557	EN 61010-1, 600V, Cat. III, EN 61557	



Accessories



Detachable accessory pouch includes leads, alligator clips and test probe. Model 1060 pouch also includes cables and US 120V power cord.



Cable, PC RS-232, DB9/DB25 F/F to DB9/DB25 F/F 5 ft for Model 1060 (included)



Remote Test Probe used with Models 1050 or 1060 with target light activated



The accessory carrying pouch attaches to the lid of the case via four press-on snaps.









Model 1060 checking insulation resistance between windings on a three-phase motor.

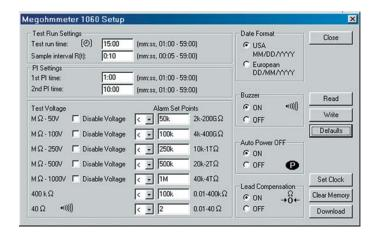
ORDERING INFORMATION	CATALOG NO.
Megohmmeter Model 1050 (Digital, with Analog Bargraph, Backlight, Alarm, Timer, 50V, 100V, 250V, 5	600V,
1000V, Auto DAR/PI, Resistance, Continuity)	Cat. #2130.01
Includes detachable accessory pouch (one red, one blue test lead, one black shielded lead, three color-co	ded
(black, red and blue) alligator clips, one black test probe), batteries, spare fuses and user manual	
Megohmmeter Model 1060 (Digital, with Analog Bargraph, Backlight, Alarm, Timer, 50V, 100V, 250V,	
500V, 1000V, Auto DAR/PI, Resistance, Continuity, RS-232 with Software, 128kB Memory)	
Includes detachable accessory pouch (one red, one blue test lead, one black shielded lead, three color-co	
(black, red and blue) alligator clips, one black test probe; one 6 ft RS-232 DB9/DB25 F/F to DB9/DB25	
cable, rechargeable battery, DataView®Lite Software, US 120V power cord, spare fuses and user manu	al
Accessories (Optional)	_
Remote Test Probe	
Converter, Serial-to-Parallel (RS-232/Centronics)	
Serial Printer Cable RS-232 DB9 F/F 6 ft	Cat. #2119.46



DataView®Lite Software for Model 1060



Model 1060 easily configures land runs right from a PC.



One button operation

Clear and easy setup from one dialog box

Graphic viewing of

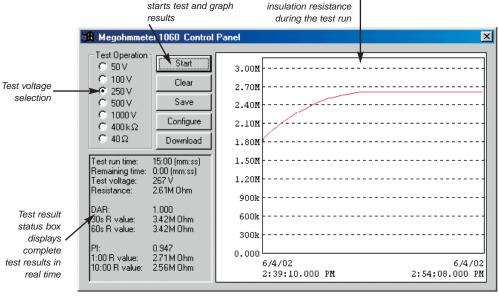
Features

Configure all functions of the Megohmmeter Model 1060 Print reports of all test results

- Select test voltage and run tests from your computer with a simple click and execute process
- Capture and display data in real time
- Retrieve data from the instrument's memory:
 - Over 1500 insulation resistance measurements
 - Over 4000 resistance measurements
- · Display DAR and PI ratios
- Plot graphs of manual and timed tests
- Include your analysis in the comments section with the report
- Store a library of setups for different applications

Minimum System Requirements

- Windows®95/98/2000/ME/XP or Windows®NT 4.0
- 32MB of RAM (128MB recommended)
- 35MB of hard disk space (200MB recommended)
- CD Rom drive

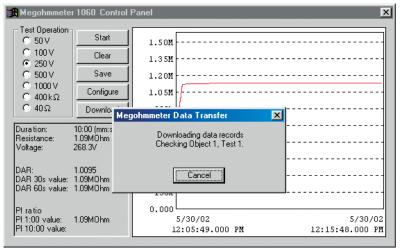


Run test and display results from one dialog box.





Reports may be displayed on your PC and printed. Each report includes all test results in a tabular and graphic format, as well as operator and test site information. Comments typed in at time of storage will also be included.



A simple press of the download button from either the setup or run dialog boxes will show all test results stored in the Model 1060.

Test Report

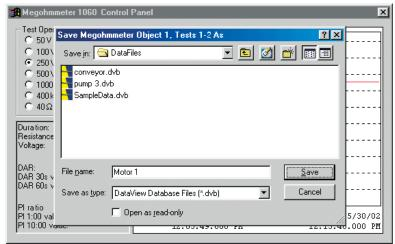
30s R value 60s R value

Foxborough, MA 02031

The DataView®Lite Software provides a convenient way to configure and control Megohmmeter tests from your computer. Through the use of two clear and easy-to-use dialog boxes, all functions of the Model 1060 can be configured and tests can be initiated. Results can be displayed in real time and stored in your PC. Reports can be printed along with the operator's comments and analysis.



DataView[®]Lite (Catalog #2125.13) is included with the Model 1060



Each test will be stored as its own file and may be given its own unique file name.



Contact Us

United States & Canada:

Chauvin Arnoux®, Inc. d.b.a. AEMC® Instruments 200 Foxborough Blvd. Foxborough, MA 02035 USA (508) 698-2115 • Fax (508) 698-2118 www.aemc.com

Customer Support – for placing an order, obtaining price & delivery:

customerservice@aemc.com

Sales Department – for general sales information:

sales@aemc.com

Repair and Calibration Service – for information on repair & calibration, obtaining a user manual:

repair@aemc.com

Technical and Product Application Support – for technical and application support:

techinfo@aemc.com

Webmaster – for information regarding www.aemc.com:

webmaster@aemc.com

South America, Australia & New Zealand:

Chauvin Arnoux®, Inc. d.b.a. AEMC® Instruments 15 Faraday Drive Dover, NH 03820 USA (978) 526-7667 • Fax (978) 526-7605 export@aemc.com

All other countries:

Chauvin Arnoux 190, rue Championnet 75876 Paris Cedex 18, France 33 1 44 85 45 28 • Fax 33 1 46 27 73 89 info@chauvin-arnoux.com

