5000V Digital/Analog Megohmmeter Models 5050 & 5060



((

The Model 5050 and 5060 are the latest design in 5000V Megohmmeters, the most innovative products in their class on the market today. The features and functions incorporated in this product family are the results of many years of analyzing how megohmmeters are used in real applications while applying the most advanced technology available to automate and facilitate the testing process for these applications.

Many features incorporated in the Models 5050 and 5060 (not found in any other megohmmeter on the market today) include automatic calculation and presentation of the Dielectric Absorption Ratio (DAR), Polarization Index (PI) and Dielectric Discharge (DD). The PI ratio timers are also user defined. These new advanced

megohmmeters display the test voltage, insulation resistance and the leakage current during the test. Capacitance of the sample and discharge voltage present at the test leads is displayed at the conclusion of the test.

The Models 5050 and 5060 are designed with the highest level of safety features built in. Both units are packaged in a rugged double insulated case. They incorporate test inhibit capabilities which will not allow test voltages to be generated if a live sample is detected with voltage of 25V. The test terminals are recessed to ensure operating safety and the test leads, rated for 5000V, are the only truly safety approved 5000V leads on the market today. Both models can be operated from an internal rechargeable battery system or from AC line power.

The Model 5060 offers additional functionality in that an RS-232 port provides the ability to configure the unit from a PC and run the test from the PC. Automatic documentation of the test and test results eliminates the need for writing down information. Test reports can be generated directly from the instrument to a printer or through the PC using the DataView® graphing and analysis software provided.

The list of features, functions and benefits goes on and on. If you are looking for a truly advanced 5000V megohmmeter, the AEMC Models 5050 and 5060 are the best in class and available at an affordable price.



Features

- True Megohmmeter®
- Test voltage combinations of 500V, 1000V, 2500V and 5000V
- Insulation measurements from $1k\Omega$ to $10,000G\Omega$ ($10T\Omega$)
- Adjustable and programmable test voltage (50 to 5000V)
- · Automatic calculation of DAR, PI and DD values
- Direct measurement and display of Capacitance and Leakage Current
- · Display resistance, test voltage and run time
- · Programmable test run times and PI ratio times
- Smooth and Alarm functions
- Automatic test inhibition if live sample (>25V)
- · Automatic discharge and display of discharge voltage
- · Large dual-display with time, voltage and measurements shown
- Bright blue electroluminescent backlight
- · Programmable test voltage lock-out
- · Programmable alarm setting
- Auto power-down when not in use
- · AC or DC powered with rechargeable NiMH batteries
- · Rugged dual wall weatherproof field case
- · Designed and built to IEC safety standards
- EN 61010-1, 600V, Cat. III

Model 5060 includes these additional features:

- RS-232 interface for direct printing of results (serial output)
- 128kB memory for storing extensive field test data
- · Remote operation of Megohmmeter from PC
- Includes DataView® software to configure instrument, run tests and generate reports




Applications

- Test insulation on cables, transformers, motors, generators, insulators and wiring installations
- · High resistance or absorption tests
- Spot reading tests
- · Timed resistance measurements
- Dielectric Absorption (DAR) and Polarization Index (PI) tests
- · Multi-layer insulation testing
- Low insulation test range for testing old or flooded installations
- Motor insulation resistance measurements
- Computer controlled production line testing
- Predictive maintenance by storing results in PC for trend analysis
- User selectable voltage testing to provide application specific testing
- Dielectric discharge testing to detect bad layers in multi-layer insulation testing



Key Components





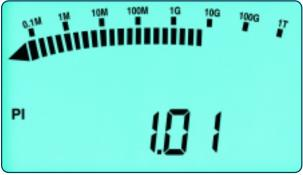
Functional Displays



Insulation Resistance Measurement displayed throughout the test



Automatic calculation and display of DAR




Automatic calculation and display of PI Ratio



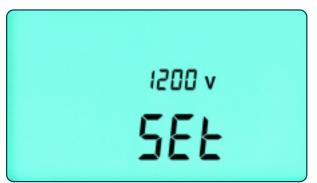
Automatic calculation and display of DD Ratio on request



Capacitance Measurement from 1nF to 50µF displayed at the conclusion of each test



Leakage Current Measurement from 1pA to 3000µA displayed during the test



User selectable Test Voltage programming



Memory Function for Data Storage up to 99 objects (files), each containing up to 99 test results. The maximum number of records stored is 1500.



Specifications

MODELS	EDEO	EUCU
	5050	5060
ELECTRICAL		
INSULATION TESTS	001-0 +- 000000	001-0 +- 00000
Test Voltage/Range 500V 1000V	20k Ω to 2000G Ω 40k Ω to 4000G Ω	20 k Ω to 2000 G Ω 40 k Ω to 400 0G Ω
2500V	$100k\Omega$ to $10.000G\Omega$ ($10T\Omega$)	4000000 10 400000 (10TΩ)
5000V	200k Ω to 10,000G Ω (10T Ω)	200kΩ to 10,000GΩ (10TΩ)
Automatic Voltage	Programmable: 50 to 1000V: 10V increments	Programmable: 50 to 1000V: 10V increments
-	1000 to 5000V: 100V increments	1000 to 5000V: 100V increments
Short Circuit Current	<3mAdc	<3mApc
Accuracy 1kΩ to 40GΩ	±5% of Reading ± 3cts	±5% of Reading ± 3cts
40GΩ to 10TΩ	±15% of Reading ± 10cts	±15% of Reading ± 10cts
DAR (1 min/30 sec)	0.000 to 9.999	0.000 to 9.999
PI (10 min/1 min &	0.000 to 9.999	0.000 to 9.999
user programmable)	0.000 to 0.000	0.000 to 0.000
DD (Current after 1 min ÷ (test	0.01 to 9.999	0.01 to 9.999
voltage x capacitance)	0.005 to 4.000vE	0.005 to 4.000uE
Capacitance Check	0.005 to 4.999µF	0.005 to 4.999μF
Leakage Current Measurement Programmable Run Time R(t)	0.250nA to 3mA 1 to 60 minutes	0.250nA to 3mA 1 to 60 minutes
		1 11 11
Smooth Function (user selectable)	Digital filtering stabilized display readings	Digital filtering stabilized display readings Automatic
Discharge After Test	Automatic	
Discharge Voltage Display	Yes	Yes
Voltage Test/Safety Check	0 to 1000Vac/dc (16 to 420Hz), 1V Resolution	0 to 1000Vac/Dc (16 to 420Hz), 1V Resolution
Voltage Warning Indicator	Yes >25V	Yes >25V
Test Inhibition	Yes >25V	Yes >25V
Guard Terminal	Yes	Yes
DISPLAY	Dive Chetrelowineseest	
Backlight Bioglas Sine	Blue, Electroluminescent	
Display Size	4 x 2 ¹ / ₄ " (102 x 57mm) Two 4000-count displays	
Digital Display		
Analog Bargraph GENERAL	33-segments	
-		
Fower Source	8 x NiMN rechargeable batteries AC: 85 to 256Vac (50/60Hz)	
Dimensions	10.63 x 9.84 x 7.09" (270 x 250 x 180mm)	
Weight	7.7 lbs (3.5kg)	
Protection Index	IP54 (NEMA 4X)	
OTHER SPECIFICATIONS		
Report Print Out on Printer	No	Preset format
Storage of Readings over Time R(t)	4kB memory	128kB memory
Programmable Reading Intervals	10 sec to 10 min	10 sec to 10 min
Test Voltage Display	Yes	Yes
Elapsed Test Time Display	Yes	Yes
Real Time/Date Display	No	Yes
Test Voltage Lock-out	User programmed	User programmed
Storage of Test Results	20 Readings	128kB memory with RS-232
Bi-directional Software	No	Yes DataView®Lite (included)
PC Operation of Megohmmeter	No	Yes
SAFETY		
Safety Rating	EN 61010-1 GOOV Cat III	
CE Mark	EN 61010-1, 600V, Cat. III	
UL MAIN	Yes	



Accessories



Both models include soft accessory bag with one red, one blue and one black lead with integral hippo clips (truly rated at 5kV), one jumper lead for use with guard terminal, rechargeable battery, US 120V power cord, spare fuses and user manual.



1kV lead set Catalog #2119.55



Cable, PC RS-232 DB9/DB25 F/F to DB9/DB25 F/F 5 ft for Model 5060 (included) and DataView®Lite software

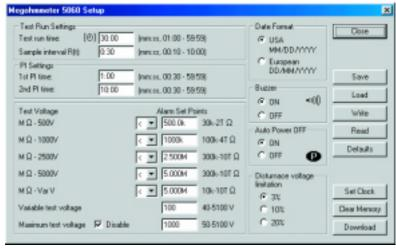
ORDERING INFORMATION CATALOG NO. Megohmmeter Model 5050 (Digital, with Analog Bargraph, Backlight, Alarm, Timer, Includes soft accessory bag, one red, one blue and one black shielded lead with integral hippo clips (rated at 5kV), one jumper lead for use with guard terminal, rechargeable battery pack, US120V power cord and user manual Megohmmeter Model 5060 (Digital, with Analog Bargraph, Backlight, Alarm, Timer, 500V, 1000V, 2500V, 5000V, Includes soft accessory bag, one red, one blue and one black shielded lead with integral hippo clips (rated at 5kV), one jumper lead for use with guard terminal, one 6 ft RS-232 DB9/DB25 F/F to DB9/DB25 F/F Cable, rechargeable battery pack, DataView®Lite software, US 120V power cord and user manual **Accessories (Optional)** (one red, one blue and one black lead; one red, one blue and one black alligator clip)



DataView®Lite Software for Model 5060



Model 5060 easily configures and runs right from a PC.



Clear and easy setup of all functions from one dialog box

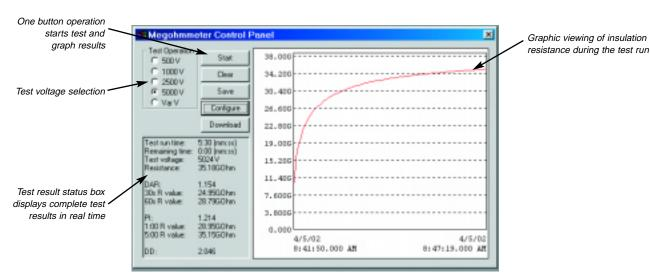
Features

Configure all functions of the Megohmmeter Model 5060 Print reports of all test results

- Select test voltage and run tests from your computer with a simple click and execute process
- · Capture and display data in real time
- Retrieve data from the instrument's memory
- · Display DAR, PI and DD ratios
- Plot graphs of manual and timed tests
- Include your analysis in the comments section with the report
- Store a library of setups for different applications

Minimum System Requirements

- Windows®95/98/2000/ME/XP or Windows®NT 4.0
- 32MB of RAM (128MB recommended)
- 35MB of hard disk space (200MB recommended)
- · CD Rom Drive



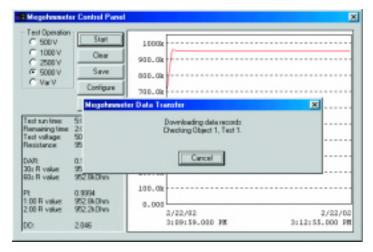
Run test and display results from one dialog box





Automatic Report Generation

Reports may be displayed on your PC and printed. Each report includes all test results in a tabular and graphic format, as well as operator and test site information. Comments typed in at time of storage will also be included.

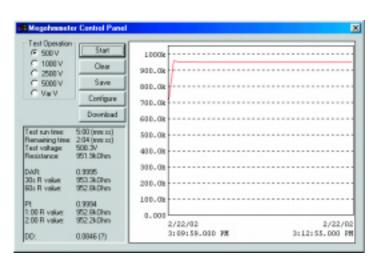


A simple press of the download button from either the setup or run dialog boxes will show all test results stored in the Model 5060.

The DataView®Lite Software provides a convenient way to configure and control Megohmmeter tests from your computer. Through the use of two clear and easy-to-use dialog boxes, all functions of the Model 5060 can be configured and tests can be initiated. Results can be displayed in real time and stored in your PC. Reports may be printed along with the operator's comments and analysis.



DataView[®]Lite is included with the Model 5060



Each test will be stored as its own file and may be given its own unique file name.



Contact Us

United States & Canada:

Chauvin Arnoux®, Inc. d.b.a. AEMC® Instruments 200 Foxborough Blvd. Foxborough, MA 02035 USA (508) 698-2115 • Fax (508) 698-2118 www.aemc.com

Customer Support – for placing an order, obtaining price & delivery:

customerservice@aemc.com

Sales Department – for general sales information:

sales@aemc.com

Repair and Calibration Service – for information on repair & calibration, obtaining a user manual:

repair@aemc.com

Technical and Product Application Support – for technical and application support:

techinfo@aemc.com

Webmaster – for information regarding www.aemc.com:

webmaster@aemc.com

South America, Australia & New Zealand:

Chauvin Arnoux®, Inc. d.b.a. AEMC® Instruments 15 Faraday Drive Dover, NH 03820 USA (978) 526-7667 • Fax (978) 526-7605 export@aemc.com

All other countries:

Chauvin Arnoux 190, rue Championnet 75876 Paris Cedex 18, France 33 1 44 85 45 28 • Fax 33 1 46 27 73 89 info@chauvin-arnoux.com

